Item no.: 1030552



Presence and motion detectors Indoor detectors

Description

- Passive infra-red motion detector for ceiling installation
- Circular detection area 360°, up to Ø 9 m (64 m²)
- Automatic motion and brightness-dependent control for lighting
- Mixed light measurement
- Channel A light: relay, 230 V
- Operation as fully automatic device
- Brightness switching value configurable, teach-in function
- Pulse function for staircase light time switch
- Time delay configurable
- Detection sensitivity configurable
- Test mode for checking function and detection area
- Ready for immediate use due to factory presetting (Brightness switching value 300 lux, Time delay 10 min.)
- One of these optional remote controls is required for changing the values and attitudes:
- Management remote control SendoPro
- Installation remote control theSenda P
- Optional user remote control: the Senda S





Technical data

	theMova S360-100 AP BK	
Operating voltage	230 V AC	
Frequency	50 Hz	

	theMova S360-100 AP BK	
Installation height	2 – 4 m	
Installation type	Ceiling installation	

Item no.: 1030552

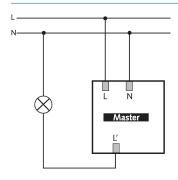


Technical data

	theMova S360-100 AP BK	
Colour	Black	
Switching output	Light	
Power consumption	~0.5 W	
Light measurement	Mixed light measurement	
Setting range brightness	30 – 3000 lx	
Light switch-off delay	10 s - 60 min	
Type of contact light	Relay 230 V/10 A μ-contact	
Lamps	Incandescent/halogen lamps, fluorescent lamps, Energy saving lamps, LEDs	
Incandescent/halogen lamp load	2300 W	

	theMova S360-100 AP BK	
Compact and flourescent lamps	1150 VA (cos φ = 0,5)	
Inrush current	max. 400 A / 200 μs	
LED lamp < 2 W	25 W	
LED lamp 2-8 W	250 W	
LED lamp > 8 W	250 W	
Type of connection	Spring terminals	
Detection range	50 m² (ø 8 m 360°)	
Detection angle	360°	
Ambient temperature	-15°C 50°C	
Type of protection	IP 54 (when fitted)	

Connection example



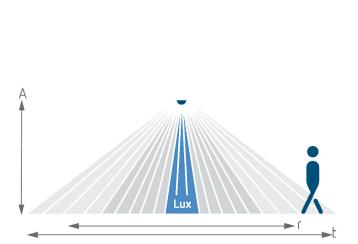
Detection range for planning applications at a temperature of 21 °C

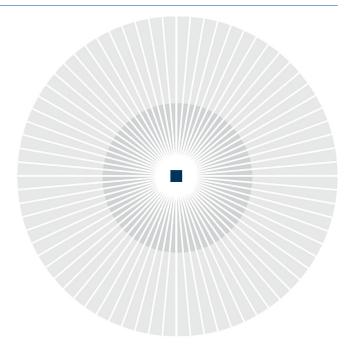
Mounting height (A)	Head on to (R)	Diagonally (t)
2 m	5 m ² 2.5 m	38 m² 7 m
2.5 m	7 m² 3 m	38 m² 7 m
3 m	13 m² 4 m	50 m ² 8 m
3.5 m	13 m² 4 m	50 m² 8 m
4 m	13 m² 4 m	64 m² 9 m

Item no.: 1030552

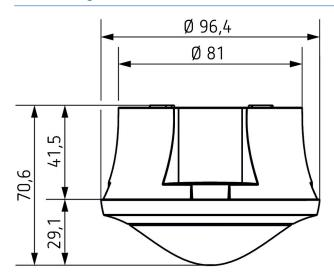


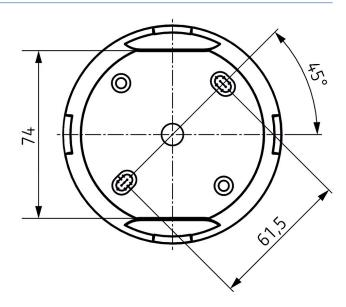
Detection range for planning applications at a temperature of 21 °C





Scale drawings





Item no.: 1030552



Accessories

theSenda P Item no.: 9070910



theSenda S Item no.: 9070911



theSenda B Item no.: 9070985

